Computer Networks Exercise Session 05

Prof. Dr. Oliver Hahm

Frankfurt University of Applied Sciences
Faculty 2: Computer Science and Engineering
oliver.hahm@fb2.fra-uas.de
https://teaching.dahahm.de

December 04, 2024

General Schedule

All exercises will follow this general schedule

- Identify potential understanding problems
 - \rightarrow Ask your questions
 - ightarrow Recap of the lecture
- Address the understanding problems
 - \rightarrow Answer your questions
 - → Repeat certain topics
- $lue{}$ Walk through the exercises/solutions ightarrow Some hints and guidance
 - \rightarrow Work time or presentation of results

Physical Layer: Transmission Media

You have seen . . .

- which categories of transmission media exist
- common types of guided transmission media (coaxial, twisted pair, and fiber optic)
- what the common challenges of wireless networks are
- how the last mile can be bridged in a cost-efficient manner

Physical Layer: Technologies

You have seen

- how Ethernet has evolved to become the most popular wired LAN technology
- which types of WLAN exist and how they differ
- what Bluetooth, piconets, scatternets, and BLE are

Any other questions left?




Exercise 1: Guided Transmission Media

- Communication between computers is possible via parallel and serial data transmission
- With parallel data transmission, in addition to the control lines, multiple data lines exist
- Example: Parallel port which was the standard interface to connect printers until it was replaced by USB
 - Via this interface, an entire byte of data can be transferred per time unit
- Benefit: Higher throughput
- Drawback: Lots of lines are necessary
 - This is cost-intensive for long distances
- Usage: Local bus systems

(e.g. ATA, SCSI, ISA, PCI, Front Side Bus, IEEE-1284 "printer port")


The image shows the parallel port (25 pins)



Serial Data Transmission

- When serial data transmission is used, the bits are transmitted one after another via the bus
 - Transferring a byte takes 8 times longer compared to parallel data transmission (when using 8 data lines)
- Benefit: Can be used for long range distances, because only few wires are required
- Drawback: Less throughput
- Usage: Local bus systems and computer networks



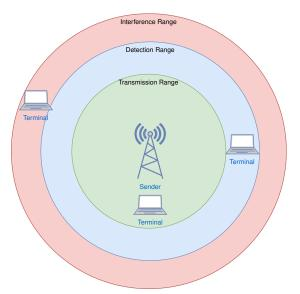


The image shows the serial port RS-232

Some serial network technologies

Ethernet, USB, CAN, FireWire, Fibre Channel (for SAN), InfiniBand

Exercise 2: Unguided Transmission Media



Exercise 2: Unguided Transmission Media

Wireless propagation phenomenons:

Absorption Different material absorb the energy of the radio wave

Material	Absorption
Human body	3 – 5 dB
Plain-Glass Window	3 – 8 dB
Wooden door	4 – 7 dB
Steel door	20 – 30 dB
Concrete Wall	20 – 30 dB

Reflection Waves being reflected from surfaces

→ multi-path fading

Diffraction Radio waves are bent and spread when they encounter obstructing objects

Scattering Rough surfaces, dust, humidity, rain etc. cause scattered reflections

Exercise 3: Technologies

- An Ethernet repeater or hub will amplify the received signal
- It has one port per connection
- A WLAN repeater (or extender or booster) often has only one antenna
- Hence, the throughput is reduced by 50 %
- In order to extend the range of WLAN typically multiple access points are used

Exercise 5: Bridges and Switches







- Repeater, Switch, Router?
- On which layer?

Link Layer Protocols

- HDLC (High-Level Data Link Control)
 - Standardized by ISO
 - Emerged from Synchronous Data Link Control (SDLC)
- SLIP (Serial Line Internet Protocol)
 - Specified by the IETF
 - Developed to transport IP over serial lines
- PPP
 - Successor of SLIP
 - Commonly used by ISPs (as Point-to-Point Protocol over Ethernet (PPPoE) and Point-to-Point Protocol over ATM (PPPoA)
- ATM
 - Standardized by ITU and ANSI
 - Uses small, fixed-sized cells for to eliminate jitter for voice communication